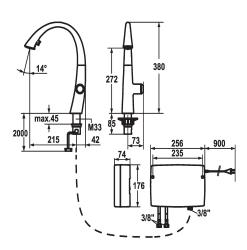


KWC ZOE touch light PRO Kitchen - with LEDShine, touch light PRO

Modell-Linie: ZOE TOUCH LIGHT PR | 10.201.242.176FL

Taps | Electronic taps





KWC-No.

123778

chromeline, A 215, flexible connection hoses, mains receiver

123783 decor steel, A 215, flexible connection hoses, mains receiver

124345

matt black, A 215, flexible connection hoses, mains receiver

* IntelligentControl - electronic control - touch light PRO technology

* touch'n'flow 1-2-3 3 preset temperatures and flow rates

- * Position of control unit only possible on the right side
- * gap between wall and centre of mounting hole min. 42 mm * TouchProtect anti-scald protection thanks to the "double skin"
- principle * Microprocessor-control touch'n'flow 1: cold water, 50% flow rate can be individually
- adjusted and saved
- touch'n'flow 2: warm water, 50% flow rate can be individually adjusted and saved - touch'n'flow 3: hot water, 50% flow rate can be individually
- adjusted and saved
- with cleaning programme duration of water flow safety indication: switch off automatically after 10 minutes

- temperature limit can be adjusted

- hot water disinfection (5 minutes) can be adjusted

- can be restored to factory settings
- * Covered pull-out spray
- ergonomic spout alignment, shape and handling
 SprayClean easy to clean and actively prevents limescale

Technical Data

Energy label

Light


Spout

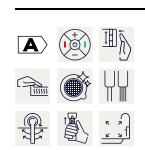
Connection

Power supply Handling

Kitchenspray Color code

А 10 l/min (3 bar) Flow rate needle sprav Flow rate normal spray 9 l/min (3 bar) Electronical control yes 3 Thermosatic 2





18.05.2024

matt black

Color code

decor steel

chrome

- buildup
- Neoperl® Cascade®
- PowerClean needle spray mode, with automatic diverter reset
 integrated ON/OFF push-button with automatic shut-off after 30

- up-to-date microprocessor and drive technology
 tried-and-tested valve technology
- incl. installation materials
 designed for wired connection to 1 operating unit (standard)

- * Scope of delivery: Mains receiver 100-240 V / operating voltage 15 V / cable length
- 900 mm

* To be ordered separately (optional or if necessary): - Extension set 1500 mm Z.536.352, comprising: stainless steel hose 1500 mm, %" x %", double nipple, sealing material

- minutes
- up to 500 mm pull-out length
 * SwivelStop hose guide, swivelling 270°, limitable to 120°
- * EasyLock a pull-out spray that easily slides back into place * OptimalSpace ample space for washing or working
- * touch light PRO control unit, maintenance-free

- * Flexible connection bases %" * Fastening by means of threaded sleeve M33 x 1.5 * Mounting hole size ø35 mm



KWC ZOE touch light PRO Kitchen - with LEDShine, touch light PRO

Modell-Linie: ZOE TOUCH LIGHT PR | 10.201.242.176FL Taps | Electronic taps

Installation type	yes
Faucet_typ	Elektronik
Design	5
Measure Height	380
Acoustic group	yes
Projection A	A 215