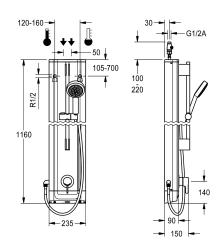


### Stainless steel shower panel with hand shower fitting

### Modell-Linie: F5L | F5LT2021

Showers | Manual shower





### KWC-No.

#### 2030066510

F5L-Therm stainless-steel shower panel for wall mounting with single-lever thermostat DN 15 and hand shower fitting kit. For connect ion to hot and cold water. Function block with integrated mixing cartridge and pre-assembled hygiene unit including sensor with control electronics to perform automatic water hygiene flushing, program-controlled thermal disinfection (additional bypass solenoid-ope rated flush valve cartridge necessary) and storage of statistical data. Thermostatically-controlled mixer cartridge with expansion element and active scald protection as well as adjustable and turn-proof temperature stop, and ceramic disc technology. All-metal construction, visible parts high-polished, chrome-plated. Pre-fitted chrome-plated brass shower rail with height-adjustable hand shower holder and chrome-plated brass hand shower, shower head with rain jet, diameter 110 mm, shower

hose 900 mm. Housing made of stainless steel with raised function surface and cover caps made of plastic. With adjustable and lockable connections with backflow preventer and strainers. Activated hygiene flushing, fixed interval of 24 hours. With option for parameterization and communication via optional, bidirectional remote control. Optional hygiene unit for battery operation with 6 V lithium battery (CR-P2) per fitting or separate power supply via plug-in power supply unit 6.75 V/12 V DC.

Housing dimensions  $235 \times 1160 \times 90 \text{ mm}$  (W x H x D)

Battery compartment including battery or power supply unit with extension cable must be ordered separately.

#### Technical Data

Technical Data	
additional connections	
with backflow preventer	
circulation	
compatible A3000 open	
connection with pay water disp	
default automatic hygiene flus	
with filter	
adjustable flow time	
functional principle	
for hand shower	
hygiene flushing	
diameter nominal	
inlet size	
Locking mechanism	
material casing	
material code casing	
material fitting	•
minimum flow pressure	
type of mixing	
overall depth	
·	

no	
yes	
no	
no	
not possible	
fixed interval 24 hours	
yes	
no	
manual	
yes	
yes	
DN 15	
G 1/2 A	
Top section, ceramic	
stainless steel	
1.4301 Chrome Nickel steel V2A	
brass-look	
1 bar	
with thermostat	
90 mm	











Stainless steel shower panel with hand shower fitting

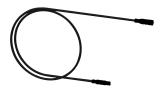
# **Modell-Linie: F5L | F5LT2021** Showers | Manual shower

overall height	1,160 mm	
overall width	235 mm	
Parameterization	remote control	
power supply connection	6,75/12 V DC	
position of power connection	from top / backside	
Type of power supply	Other	
with rosettes/cover plate	yes	
protective shutdown	no	
shower pipe draining	no	
with shower set	yes	
sound insulation	no	
surface finish casing	satin finished	
surface finish fitting	chromed	
surface treatment fitting	polished	
temperature limit	yes	
thermal disinfection	yes	
with transformer/power supply	no	
type of mounting	wall mounting	
type of operation	manual operation	
type of sensor	opto-electronic sensor	
type of shower	shower panel	
volume flow rate at 3 bar	0.15 <i>V</i> s	
water connection	hose (gland nut)	
position of water connection	from top / backside	
with soap dish	no	
Accent colour	chrome-look (glossy)	
Basic colour	stainless steel-look	

## **Mandatory Accessories**







### Battery compartment

**3600002063** ACEX9023

Power supply unit

**2030039477** ACEX9001

Extension cable 5 m

**2030043814** ACEX9010

## **Optional Accessories**



Stainless steel shower panel with hand shower fitting

Modell-Linie: F5L | F5LT2021

Showers | Manual shower



Bidirectional remote control for electronical fittings F3 and F5

**2030036654** ACEX9005



2-button remote control for fittings F3

**2030036849** ACEX9004




Solenoid valve cartridge

2030003033 EAQFU0001



Housing extension for F5 shower panels made of stainless steel

2030057066 ACXX2011









Housing extension for F5 shower panels made of stainless steel

**2030057067** ACXX2012

Housing extension for F5 shower panels made of stainless steel

**2030057068** ACXX2013

Housing extension for F5 shower panels made of stainless steel

**2030057069** ACXX2014

Housing extension for F5 shower panels made of stainless steel

**2030057070** ACXX2015



Shower gel dish for F5 shower panels made of stainless steel

ACXX2021

**Spare Parts** 




Stainless steel shower panel with hand shower fitting

# Modell-Linie: F5L | F5LT2021 Showers | Manual shower









Hand shower

**2030051216** ACXX2007

Rosette

**2030048765** ASET2006

Solenoid valve cartridge

**2030003033** EAQFU0001

Stainless steel care set

**2000109019** ZWSPL0024